Agency for Persons with Disabilities Overview

Health & Human Services Access Subcommittee September 20, 2011

Rick Scott
Governor

Michael P. Hansen

Director



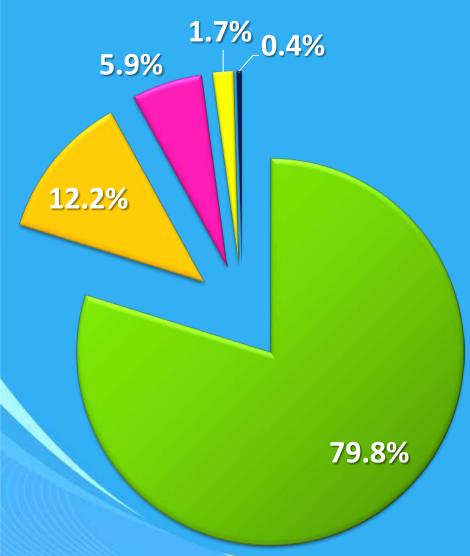
Legislative Authority

S. 393.062, F.S.: "...the greatest priority shall be given to the development and implementation of community-based services that will enable individuals with developmental disabilities to achieve their greatest potential for independent and productive living, enable them to live in their own homes or in residences located in their own communities, and permit them to be diverted or removed from unnecessary institutional placements..."



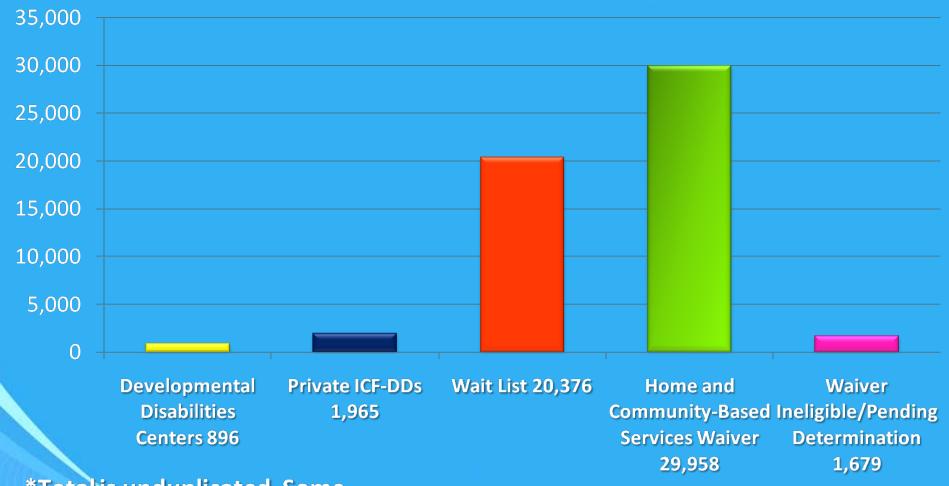
Agency Appropriations

Fiscal Year 2011- 2012



- Home and Community Based **Services Waiver \$810,437,372**
- Developmental Disabilities Centers \$124,180,856
- Agency Operations/Administration \$59,708,479
- Individual and Family Supports (IFS) \$16,836,771
- Room and Board \$3,800,000

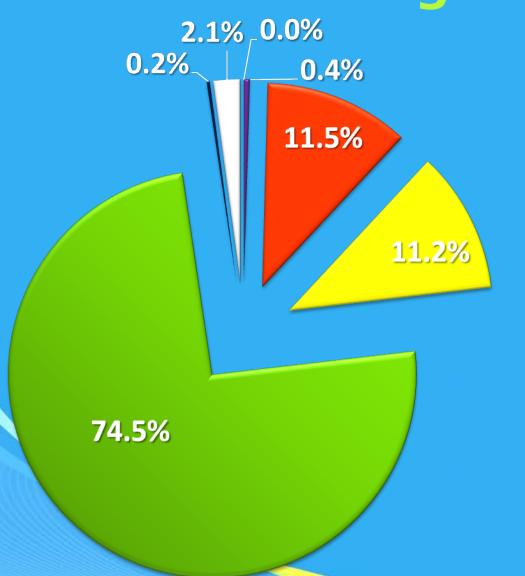
Clients By Category



*Total is unduplicated. Some clients on wait list are also in DDCs or private ICF-DDs.

Total: 54,538*

Clients By Primary Disability Including Wait List



- High Risk of Developmental Disability 230
- **■** Autism 6,275
- Cerebral Palsy 6,123
- **■** Mental Retardation 40,638
- **Prader-Willi Syndrome 132**
- Spina Bifida 1,139
- Down Syndrome 1

Total: 54,538

\$930 million

Waiver Services Expenditures

People in Crisis

Legal Challenges

Systemic Issues

Aging Demographics

Cost-Containment Plan

\$810 million

Fiscal Year 2011-2012 Cost Analysis

	Description	Amount		
1.	Baseline Projected Expenditures	\$930,000,000		
2.	4% Provider Rate Reduction Savings	(\$36,360,000)		
3.	Cost Plan Freeze Reduction Savings	(\$6,885,912)		
4.	Projections after Legislatively Mandated Initiatives	\$886,754,088		
The HCBS waiver was appropriated \$810,437,372. Projected expenditures				
reflect an additional \$76.3 million in spending above this appropriation.				
5.	FY 2011-2012 Appropriation	\$810,437,372		
6.	Projected Expenditures in Excess of Appropriations	\$76,316,716		
7.	Projected Savings from Agency Actions	(\$21,023,531)		
8.	Remaining Projected Expenditures in Excess of	\$55,293,185		
	Appropriations			

August 19 Cost-Containment Initiatives

Initiative		Estimated FY 2011-2012 Savings
1.	Companion Rate Ratio/Limit Adjustment	\$17,055,318
2.	Allow In-Home Support Services as a Less Costly Option for Personal Care Assistance	\$1,618,171
3.	Transportation Review and Service Limitations	\$1,375,000
4.	Pool Respite Services for Families to Draw from and Reduce Allocation	\$975,042
5.	Total Savings	\$21,023,531

The projected savings from the cost-containment initiatives outlined in the agency plans are expected to be \$21 million. This leaves an additional \$55.3 million in expenditures that require further actions by the agency.

Next Steps

The agency continues to seek input on steps to bring spending in line with appropriations; below are among the options being considered.

	Description	Amount
1.	Cost Sharing by the parents of children who are served on the waiver	TBD
2.	Standardized Residential Habilitation—Intensive Behavior rates	\$1,549,764
3.	Residential Fee Collection for Residential Habilitation	TBD
4.	Reduce rates for therapy assessments and all nursing services to the Medicaid State Plan rate	\$1,268,174
5.	Set the agency rate premium to a maximum of 20% above solo rates	\$3,712,169
6.	Consolidate and simplify Residential Habilitation levels	\$21,113,087
7.	Reduce In-Home Support Services for those receiving additional quarter hours of service beyond the daily rate	\$1,381,433
8.	Restructure Adult Day Services	\$9,705,982
9.	Transfer Specialized Mental Health Therapy and Skilled Nursing to the Medicaid State Plan	\$3,007,975
10.	Limit cost plans to a maximum of \$150,000 with no exceptions	\$7,960,564

Administrative Cost-Savings Initiatives

Possible Initiatives

Reduce rent by eliminating the satellite offices.

Streamline field administration by reducing the number of agency area offices and consolidating their administration.

Privatization of certain components of Developmental Disabilities Centers.

iBudget Florida

Determining Individual Budgets

Level of Needs Assessment (QSI)



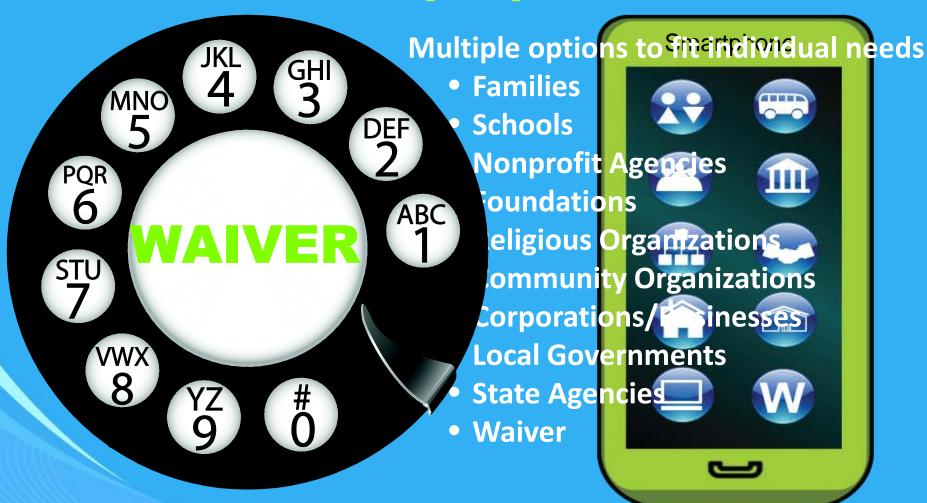
Age



Living Setting



Current and Future Service Delivery Systems





Moving Forward

- Sound Fiscal Management
- Cost Containment
- Stakeholder and Community Involvement

- Incentives for Less
 Dependence on Waiver
- Client Flexibility and Choice



Serving Floridians with Developmental Disabilities

Thank You

michael_hansen@apd.state.fl.us